USFB/CS/SE/2020-21/29

Date: July 31, 2020

To,

National Stock Exchange of India Limited Listing Department Exchange Plaza, C-1, Block G, Bandra Kurla Complex, Bandra (E) Mumbai – 400 051 **BSE Limited** Listing Compliance P.J. Tower, Dalal Street Mumbai – 400 001

Symbol: UJJIVANSFB

Scrip Code: 542904

Dear Sir/Madam,

Sub: Outcome of the meeting of the Board of Directors-Approval of Financial Results for the quarter ended June 30, 2020

Further to our letter bearing reference number USFB/CS/SE/2020-21/26 dated July 23, 2020 and pursuant to Regulation 30 and 33 read with Schedule III of the Securities and Exchange Board of India (Listing Obligations and Disclosure Requirements) Regulations, 2015, we hereby inform you that further to the review by the Audit Committee, the Board of Directors of the Bank, in its meeting held on July 31,2020, has considered and approved, *inter alia*, unaudited Financial Results of the Bank for the quarter ended June 30, 2020 along with the Limited Review Report thereon issued by the statutory auditors of the Bank, M/s MSKA & Associates, Chartered Accountants.

A copy of aforesaid unaudited Financial Results and Limited Review Report thereon issued by the statutory auditors of the Bank, a copy of press release and the investor presentation on financial and business performance of the Bank for quarter ended June 30, 2020 are enclosed herewith.

The meeting of the Board of Directors commenced at 12:30 P.M and concluded at 05:00 P.M

This intimation shall also be available on the Bank's website at www.ujjivansfb.in.

We request you to take note of the above.

Thanking You,

Yours faithfully, For UJJIVAN SMALL FINANCE BANK LIMITED

CHANCHAL KUMAR COMPANY SECRETARY AND COMPLIANCE OFFICER

> Ujjivan Small Finance Bank Ltd. Registered Office: Piot No. 2364/8, Khampur Raya Village, Shadi Kampur, Main Patel Road, New Delhi-110008. Tel: +91 11 30432121, Fax: +91 11 30432111. Head Office: Grape Garden, No. 27, 3rd A Cross, 18th Main, Koramangala 6th Block, Bengaluru-560095. Tel: +91 80 40712121, Fax: +91 80 4146 8700. CIN: L65110DL2016PLC302481 W www.ujjivansfb.in E ujjivan.blr@ujjivan.com



Floor 3, Enterprise Centre, Nehru Road, Near Domestic Airport, Vile Parle (E), Mumbai -400099, INDIA Tel: +91 22 3358 9800

Independent Auditor's Review Report on Unaudited Quarterly Financial Results of Ujjivan Small Finance Bank Limited pursuant to the Regulation 33 of the SEBI (Listing Obligations and Disclosure Requirements) Regulations, 2015

To, The Board of Directors Ujjivan Small Finance Bank Limited

- 1. We have reviewed the accompanying statement of Unaudited Financial Results of Ujjivan Small Finance Bank Limited (the "Bank") for the quarter ended June 30, 2020 ('the Statement') being submitted by the Bank pursuant to the requirements of Regulation 33 of the Securities and Exchange Board of India (Listing Obligation and Disclosure Requirements) Regulations, 2015 as amended ('the Regulation').
- 2. This statement, which is the responsibility of the Bank's Management and approved by the Board of Directors has been prepared in accordance with the recognition and measurement principles laid down in Accounting Standard 25 'Interim Financial Reporting' ('AS 25') prescribed under section 133 of the Companies Act, 2013 read with relevant rules issued thereunder, the relevant provisions of the Banking Regulation Act, 1949, the circulars, guidelines and directions issued by the Reserve Bank of India from time to time ('RBI Guidelines') and other recognized accounting principles generally accepted in India. Our responsibility is to issue a report on the Statements based on our review.
- 3. We conducted our review of the Statement in accordance with the Standard on Review Engagements (SRE) 2410 "Review of Interim Financial Information Performed by the Independent Auditor of the Entity", issued by the Institute of Chartered Accountants of India. This standard requires that we plan and perform the review to obtain moderate assurance as to whether the financial results are free of material misstatement. A review consists of making inquiries, primarily of persons responsible for financial and accounting matters, and applying analytical and other review procedures. A review is substantially less in scope than an audit conducted in accordance with Standards on Auditing and consequently does not enable us to obtain assurance that we would become aware of all significant matters that might be identified in an audit. Accordingly, we do not express an audit opinion.
- 4. Based on our review conducted as above, nothing has come to our attention that causes us to believe that the accompanying Statement, prepared in accordance with the recognition and measurement principles laid down in AS 25 prescribed under Section 133 of Companies Act, 2013 read with relevant rules issued thereunder, RBI Guidelines and other accounting principles generally accepted in India, has not disclosed the information required to be disclosed in terms of the Regulation including the manner in which it is to be disclosed, or that it contains any material misstatement or that it has not been prepared in accordance with the relevant prudential norms issued by the Reserve Bank of India in respect of income recognition, asset classification, provisioning and other related matters.



5. We draw attention to Note 9 to the unaudited financial results which describes the extent to which the Covid-19 Pandemic will continue to impact the Bank's result will depend on future developments, which are highly uncertain.

Our opinion is not modified in respect of this matter.

For MSKA & Associates Chartered Accountants ICAI Firm Registration No.105047W

Swapnie Kate

Swapnil Kale Partner Membership No.: 117812 UDIN: 20117812AAAAUP6509

Mumbai July 31, 2020

	CIN: L65110DL; Registered Office: Plot No. 2364/8, Khampur Raya Village, N				3
	Corporate Office: Grape Garden, No. 27, 3rd A Cross, 2 Website: www.ujjivansfb.i			aluru 560 095	
	Unaudited Financial Results for the	Quarter Ended June 3	80, 2020		(Rs. in Lacs
			Quarter ended		Year ended
	Particulars	June 30, 2020	March 31, 2020	June 30, 2019	March 31, 2020
S.No.		(Unaudited)	(Audited) Refer Note 4	(Unaudited)	(Audited)
1	Interest Earned (a)+(b)+(c)+(d)	74,628	73,749	60,537	270,360
	a) Interest/ discount on advances/ bills	69,763	69,822	56,720	255,171
	b) Income on Investments	4,154	3,620	3,503	13,870
	c) Interest on balances with Reserve Bank of India and other interbank funds	711	307	43	773
	d) Others	5 - S	12	271	540
2	Other Income (Refer note 6)	2,870	7,216	10,013	32,22:
3	Total Income (1)+(2)	77,498	80,965	70,550	302,58
4	Interest Expended	28,827	27,085	25,292	107,00
5	Operating Expenses (i)+(ii)	27,202	34,820	29,134	131,85
	(i) Employees Cost	18,576	18,490	15,938	71,84
	(ii) Other Operating Expenses	8,626	16,330	13,196	60,00
6	Total Expenditure (4)+(5)	56,029	61,905	54,426	238,85
	[excluding provisions & contingencies]				
7	Operating Profit before Provisions & Contingencies (3)-(6)	21,469	19,060	16,124	63,72
8	Provisions (other than tax) and Contingencies	14,034	9,688	1,879	17,09
9	Exceptional Items	30	54		24
10	Profit from Ordinary Activities before tax (7)-(8)-(9)	7,435	9,372	14,245	46,62
11	Tax Expense	1,970	2,057	4,797	11,63
	Net Profit from Ordinary Activities after tax (10)-(11)	5,465	7,315	9,448	34,99
13	Extraordinary items (net of tax expense)	a).	14/ I	14	12
	Net Profit for the year (12)-(13)	5,465	7,315	9,448	34,99
15	Paid up equity share capital (Face Value of Rs 10/- each)	172,822	172,822	144,004	172,82
16 17	Reserves excluding revaluation reserves Analytical Ratios				123,80
	(i) Percentage of shares held by Government of India	NIL	NIL	NIL	N
	(ii) Capital Adequacy Ratio - BASEL II (Refer note 7)	28.68%	28.82%	19.00%	28.82
	 (iii) Earnings per share (before and after extraordinary items, net of tax expenses)* 				
	Basic EPS (Rs)	0.32	0.42	0.66	2.:
	Diluted EPS (Rs)	0.32	0.42	0.66	2.:
	(iv) NPA Ratios				
	(a) Gross NPAs	13,982	13,714	9,578	13,7:
	(b) Net NPAs	2,510	2,749	2,912	2,74
	(c) % of Gross NPAs to Gross Advances	0.97%	0.97%	0.84%	0.9
	(d) % of Net NPAs to Net Advances	0.18%	0.20%	0.26%	0.2
	(v) Return on assets (average)*	0.29%	0.42%	0.68%	2.2



CIN: L65110DL2016PLC302481 Registered Office: Plot No. 2364/8, Khampur Raya Village, Main Patel Nagar Road, Shadi Khampur, New Delhi - 110 008 Corporate Office: Grape Garden, No. 27, 3rd A Cross, 18th Main, 6th Block, Koramangala, Bengaluru 560 095 Website: www.ujjivansfb.in Phone: +91 80 4071 2121

UJJIVAN SMALL FINANCE BANK LIMITED

		1	Quarter ended		(Rs. in Lacs
S.No	Particulars	June 30, 2020 (Unaudited)	March 31, 2020 (Audited) Refer Note 4	June 30, 2019 (Unaudited)	Year ended March 31, 2020 (Audited)
1	Segment Revenue				
(a)	Treasury	5,979	3,965	7,992	19,781
(b)	Retail Banking	69,996	75,421	61,649	277,268
(c)	Wholesale Banking	1,523	1,579	909	5,532
(d)	Unallocated		e .	5	27
	Less: Inter-segment revenue				
	Income from operations	77,498	80,965	70,550	302,581
2	Segment Results				
(a)	Treasury	972	(272)	4,117	4,241
(b)	Retail Banking	7,791	11,513	11,593	48,845
(c)	Wholesale Banking	444	(123)	127	153
(d)	Unallocated	(1,772)	(1,746)	(1,592)	(6,615
	Total Profit Before Tax	7,435	9,372	14,245	46,624
3	Segment Assets				
(a)	Treasury	429,710	355,489	226,833	355,489
(b)	Retail Banking	1,454,924	1,426,434	1,162,042	1,426,434
(c)	Wholesale Banking	52,338	54,916	35,872	54,916
(d)	Unallocated	3,838	4,284	4,514	4,284
	Total Assets	1,940,810	1,841,123	1,429,261	1,841,123
4	Segment Liabilities				
(a)	Treasury	429,710	355,489	226,833	355,489
(b)	Retail Banking	1,148,705	1,127,771	973,218	1,127,771
(c)	Wholesale Banking	37,325	39,091	35,872	39,091
(d)	Unallocated		21 - C	1,927	
	Total Liabilities	1,615,740	1,522,351	1,237,850	1,522,351
5	Capital Employed				
	(Segment Assets - Segment Liabilities)				
(a)	Treasury		28	÷	200
(b)	Retail Banking	306,219	298,663	188,824	298,663
(c)	Wholesale Banking	15,013	15,825	3	15,825
(d)	Unallocated	3,838	4,284	2,587	4,284
	Total	325,070	318,772	191,411	318,772

A) Treasury: The Treasury Segment primarily consists of net interest earnings from the Bank's Investment portfolio, money market borrowing and lending, gains or losses on Investment operations and income from sale of Priority Sector Lending Certificates ("PSLC").

B) Retail Banking: The Retail Banking Segment serves retail customers through a branch network and other delivery channels. Retail Banking includes lending to and deposits from retail customers and identified earnings and expenses of the segment. This segment raises deposits from customers and provides loans and other services to customers. Revenues of the retail banking segment are derived from interest earned on retail loans, processing fees earned and other related incomes. Expenses of this segment primarily comprises of interest expense on deposits & borrowings, infrastructure and premises expenses for operating the branch network and other delivery channels, personnel costs, other direct overheads and allocated expenses.

C) Whole Sale Banking: The Wholesale Banking Segment provides loans to Corporates and Financial Institutions. Revenues of the wholesale banking segment consist of interest earned on loans made to customers. The principal expenses of the segment consist of interest expense on funds borrowed from external sources and other internal segments, premises expenses, personnel costs, other direct overheads and allocated expenses of delivery channels, specialist product groups, processing units and support groups.



Notes :

1) The above financial results have been reviewed by the Audit Committee and approved by the Board of Directors at its meeting held on July 31, 2020. The financial

results for the quarter ended June 30, 2020 have been subjected to "Limited Review" by the statutory auditors of the Bank. The report thereon is unmodified.

- 2) The above financial results of the Bank have been prepared in accordance with the Banking Regulation Act, 1949, generally accepted accounting principles in India, including Accounting Standards as prescribed under section 133 of the Companies Act, 2013, Regulation 33 of the Securities and Exchange Board of India (Listing Obligations and Disclosure Requirements) Regulation, 2015 and the guidelines issued by the Reserve Bank of India (RBI).
- 3) The Bank has applied its significant accounting policies in the preparation of these financial results consistent with those followed in the annual financial statements for the year ended March 31, 2020.
- 4) The figures for the quarter ended March 31, 2020 are the balancing figures between audited figures in respect of the financial year 2019-20 and the published year to date figures upto December 31, 2019.
- 5) The Bank has granted 4,07,99,100 options under the Employee Stock Option Plan (ESOP) 2019 to eligible employees of the Bank (including employees of the Bank's holding company) during the financial year 2019-20. As at June 30, 2020, out of the total options granted, 33,88,135 options were lapsed and 3,74,10,965 options are yet to be vested.
- 6) Other income includes income from commission, exchange and brokerage, processing fees, profit on sale of investments, PSLC fee income and recoveries from accounts previously written off.
- 7) The Capital Adequacy Ratio ("CAR") has been computed as per operating guidelines for Small Finance Bank in accordance with RBI Circular No. RBI/2016-17/81 DBR.NBD.No. 26/16.13.218/2016-17 dated October 06, 2016.

The Bank has followed BASEL II standardized approach for credit risk in accordance with the operating guidelines issued by the RBI for Small Finance Banks. Further, the RBI vide its Circular No. DBR.NBD.No.4502/16.13.218/2017-18 dated November 08, 2017 has provided an exemption to all Small Finance Banks whereby no separate capital charge is prescribed for market risk and operational risk. Additional COVID provisioning have not been considered in Tier II capital.

- 8) Bank has considered ESOP reserve as Tier 1 capital for the computation of Capital Adequacy Ratio -BASEL II.
- 9) The SARS-CoV-2 virus responsible for COVID-19 continues to spread across the globe and India, which has contributed to a significant decline and volatility in global and Indian financial markets and a significant decrease in global and local economic activities. On March 11, 2020, the COVID-19 outbreak was declared a global pandemic by the World Health Organization. Numerous governments and companies, including the Bank, have introduced a variety of measures to contain the spread of the virus. On March 24, 2020, the Indian government announced a strict 21-day lockdown which was further extended by 46 days up till May 31, 2020 across the country to contain the spread of the virus. The extent to which the COVID-19 pandemic will impact the Bank's results will depend on future developments, which are incapable of assessment at this point in time, including, among other things, any new information concerning the severity of the COVID-19 pandemic and any action to contain its spread or mitigate its impact whether government-mandated or elected by the Bank.

In accordance with the RBI guidelines relating to COVID-19 Regulatory Package dated March 27, 2020 and April 17, 2020, the Bank has granted a moratorium of three months on the payment of all instalments and / or interest, as applicable, falling due between March 1, 2020 and May 31, 2020 to all eligible borrowers. In line with the additional Regulatory Package guidelines dated May 23, 2020, the Bank granted a second three months moratorium on instalments or interest, as applicable, due between June 1, 2020 and August 31, 2020. For all such accounts where the moratorium is granted, the asset classification shall remain stand still during the moratorium period (i.e., the number of days past-due shall exclude the moratorium period for the purposes of asset classification under the Income Recognition, Asset Classification and Provisioning Norms).

The Bank has made total provision of Rs 7,000 lacs for COVID 19 as on March 31, 2020 out of which Rs 4,897 lacs was in respect of accounts in default but standard against the potential impact of COVID-19. Further, the Bank has made additional provision of Rs 12,900 lacs during the current quarter against the potential impact of COVID 19 on standard assets based on all the available information at this point in time. The provision held by the Bank is in excess of the RBI prescribed norms.

10) Figures for the previous periods have been regrouped and reclassified wherever necessary to confirm to the current period presentation.

By order of the Board For Ujjivan Small Finance Bank Limited

Nith Chugh

DIN: 01884659 Managing Director & CEO



Bengaluru July 31, 2020



<u>Press Release</u>

<u>Collection Efficiency at 54% in June'20;</u> <u>Cumulative COVID provisions of ₹ 199 Cr;</u> <u>Pre-provision operating profit (PPoP) at ₹ 215 Cr up by 33%</u>

Well-capitalized with CAR at 29.0%; Deposits up by 39% Y-o-Y

Bengaluru, July 31, 2020: Ujjivan Small Finance Bank Itd. [BSE: 542904; NSE: UJJIVANSFB], today announced its financial performance for the quarter ended June 30, 2020.

Summary of Ujjivan Small Finance Bank Business Performance – Q1 FY 2020-21

- Gross Advances at ₹14,366 crore; growth of 22% over Jun'19
- Non-MicroBanking* portfolio now contributes 23% to the portfolio against 18% as of Jun'19
- Disbursement for Q1FY21 at ₹474 crore vs ₹2,959 crore at Q1FY20
- Secured portfolio constitutes 21% to the portfolio compared to 16% as of Jun'19
- GNPA at 1.0% and NNPA at 0.2% in Q1FY21 against 0.8% and 0.3% respectively as of Jun'19; write-off of ₹0.08 crore in Q1FY21;
- COVID provision for the quarter is ₹129 crore, total cumulative provision stands at ₹199 crore as of Jun'20
- Deposit base at ₹11,057 crore as of Jun'20 covering 77% of total advances against 68% as of Jun'19
- Retail deposits at 45% to total deposits vs. 43% in Jun'19; CASA ratio at 14% vs. 10% in Jun'19
- Net Profit of ₹55 crore in Q1FY21 against ₹94 crore in Q1FY20
- Net Interest Income of ₹458 crore in Q1FY21 up by 30% over Q1FY20
- Net Interest Margin at 10.2% in Q1FY21, against 10.5% in Q1FY20
- Cost to Income ratio at 56% in Q1FY21 vs. 64% in Q1FY20
- ROA/ ROE at 1.2%/ 6.8% in Q1FY21 vs. 2.7%/ 20.2% in Q1FY20
- Healthy Capital adequacy ratio at 29%, with Tier-1 capital at 28% in Q1FY21
- Liquidity coverage ratio at 453% in Q1FY21

Mr. Nitin Chugh, MD & CEO, Ujjivan Small Finance Bank said, "Despite paucity of economic activities and plenty of challenges posed by the growing pandemic of Covid-19, we remained profitable in the first quarter of FY21. Disbursements were muted due to which profitability was impacted and advances growth was moderate. Nevertheless we grew our gross advances book to ₹14,366 crore up 22% Y-o-Y. Concerted efforts towards business normalcy remained in full force for Q1FY21, reflecting in our improved collection efficiency of 54% for Jun'20 which further rose to 59% in Jul'20 (upto 30th July). Collection efficiency for Jun'20/ Jul'20 stands at 59%/64% if we include additional collections. We are confident and committed to improve it further in the coming days. Deposits grew 39% Y-o-Y to ₹11,057 crore of which 45% are retail deposits. Our recently launched digital deposit products are witnessing healthy pickup - acquiring over 17,000 retail customers digitally in Q1FY21. In the quarter gone by we have also commenced active trading, adding a significant revenue stream which will continue to boost profitability in the coming quarters. Safety of our employees and customers topped our priority list, several employees continued to work from home and were provided with necessary technological support. We continued to operate at optimum levels in these unprecedented times providing extended support to our customers. Our strive to become Mass Market Retail Bank with focus to provide differentiated and digital service experience remains intact and we continue this financial inclusion journey covering the under-served and unserved masses of the society."

Note: * MicroBanking includes Group Loans, Individual Loans and Rural Banking; Non-MicroBanking includes all asset verticals ex-MicroBanking; Gross Advances include IBPC & Securitization

About Ujjivan Small Finance Bank Limited:

Ujjivan Small Finance Bank Limited is a small finance bank licensed under Section 22 (1) of the Banking Regulation Act, 1949 to carry on the business of small finance bank in India.

Ujjivan Small Finance Bank serves over 54.7 lakh customers through 575 branches and 17,370 employees spread across 244 districts and 24 states and union territories in India. Gross Loan Book stands at ₹14,366 crore with a deposit base of ₹11,057 crore as of June 30, 2020.

Ujjivan Small Finance Bank's CSR is to focus on serving under served and unserved sections of the society. In these testing times, the Bank has involved itself in Covid relief activities by supporting the affected households, police, healthcare workers, municipal and panchayat employees. It has also undertaken the distribution of relief materials to families affected due to the Amphan cyclone in West Bengal. Through our strategic partner, Parinaam Foundation, Bank has initiated various community development programs and also a special program to educate the public about the Covid virus and various government benefits that can be availed. It has also partnered with the Give India Foundation to deliver PPE kits to various hospitals in Mumbai.

Web: <u>www.ujjivansfb.in</u> Twitter: <u>@UjjivanSFB</u>

Safe Harbour:

Some of the statements in this document that are not historical facts are forward-looking statements. These forward-looking statements include our financial and growth projections as well as statements concerning our plans, strategies, intentions and beliefs concerning our business and the markets in which we operate. These statements are based on information currently available to us, and we assume no obligation to update these statements as circumstances change. There are risks and uncertainties that could cause actual events to differ materially from these forward-looking statements. These risks include, but are not limited to, the level of market demand for our services, the highly-competitive market for the types of services that we offer, market conditions that could cause our customers to reduce their spending for our services, our ability to create, acquire and build new businesses and to grow our existing businesses, our ability to attract and retain qualified personnel, currency fluctuations and market conditions in India and elsewhere around the world, and other risks not specifically mentioned herein but those that are common to industry.

Ujjivan Small Finance Bank Limited				
For Media Queries:	For Investor Queries:			
Ms. Nivedita Ghosh	Mr. Deepak Khetan			
+91 9901576620	+91 7045792752			
nivedita.ghosh@ujjivan.com	deepak.khetan@ujjivan.com			

For further information, please contact:





Build a Better Life

Q1 FY21 Presentation

GREAT PLACE TO WORK 10 YEARS INAROW Awarded 'Best Microfinance Bank' by AsiaMoney

Ranked 3rd in India's Best Companies To Work For 2020

BEST BANK AWARDS 2020

SIAMONEY





Disclaimer

- This presentation has been prepared by Ujjivan Small Finance Bank Limited (the "Bank") solely for information purposes, without regard to any specific objectives, financial situations or informational needs of any particular person. All information contained has been prepared solely by the Bank.
- No information contained herein has been independently verified by anyone else. This presentation may not be copied, distributed, redistributed or disseminated, directly or indirectly, in any manner.
- This presentation does not constitute an offer or invitation, directly or indirectly, to purchase or subscribe for any securities of the Bank by any person in any jurisdiction, including India and the United States. No part of it should form the basis of or be relied upon in connection with any investment decision or any contract or commitment to purchase or subscribe for any securities. Any person placing reliance on the information contained in this presentation or any other communication by the Bank does so at his or her own risk and the Bank shall not be liable for any loss or damage caused pursuant to any act or omission based on or in reliance upon the information contained herein.
- No representation or warranty, express or implied, is made as to, and no reliance should be placed on, the fairness, accuracy, completeness or correctness of the information or opinions contained in this presentation. Such information and opinions are in all events not current after the date of this presentation. Further, past performance is not necessarily indicative of future results.
- This presentation is not a complete description of the Bank. This presentation may contain statements that constitute forward-looking statements. All forward looking statements are subject to risks, uncertainties and assumptions that could cause actual results to differ materially from those contemplated by the relevant forward-looking statement. Important factors that could cause actual results to differ materially include, among others, future changes or developments in the Bank's business, its competitive environment and political, economic, legal and social conditions. Given these risks, uncertainties and other factors, viewers of this presentation are cautioned not to place undue reliance on these forward-looking statements. The Bank disclaims any obligation to update these forward-looking statements to reflect future events or developments.
- Except as otherwise noted, all of the information contained herein is indicative and is based on management information, current plans and estimates in the form as it has been disclosed in this presentation. Any opinion, estimate or projection herein constitutes a judgment as of the date of this presentation and there can be no assurance that future results or events will be consistent with any such opinion, estimate or projection. The Bank may alter, modify or otherwise change in any manner the content of this presentation, without obligation to notify any person of such change or changes. The accuracy of this presentation is not guaranteed, it may be incomplete or condensed and it may not contain all material information concerning the Bank.
- This presentation is not intended to be an offer document or a prospectus under the Companies Act, 2013 and Rules made thereafter, as amended, the Securities and Exchange Board of India (Issue of Capital and Disclosure Requirements) Regulations, 2009, as amended or any other applicable law.
- Figures for the previous period / year have been regrouped wherever necessary to conform to the current period's / year's presentation. Total in some columns / rows may not agree due to rounding off.
- Note: All financial numbers in the presentation are from Audited Financials or Limited Reviewed financials or based on Management estimates.






 \checkmark

Contents

Performance Highlights

Business Overview

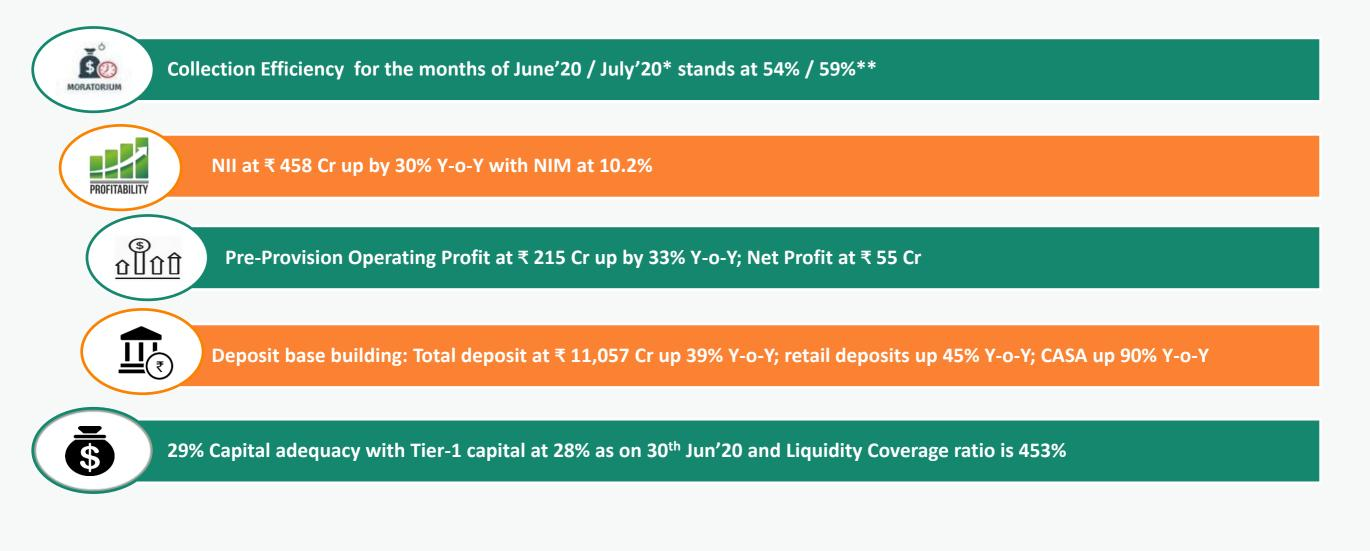


Ujjivan – Building a Mass Market Bank





Q1FY21 – Key Highlights





Note: 1 crore = 10 million; 1 million = 10 lakhs

* As of 30th July 2020

** Collection efficiency for Jun'20/ Jul'20 stands at 59%/64% if we include additional collections

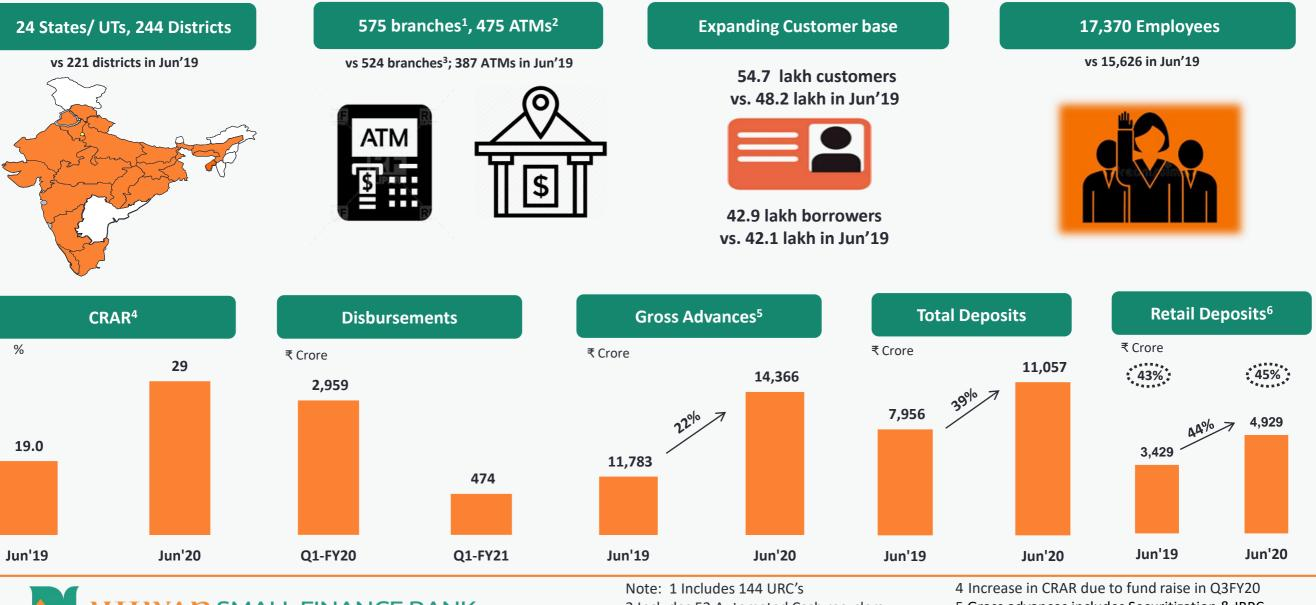


Performance Highlights



Key Highlights as on June'20

%



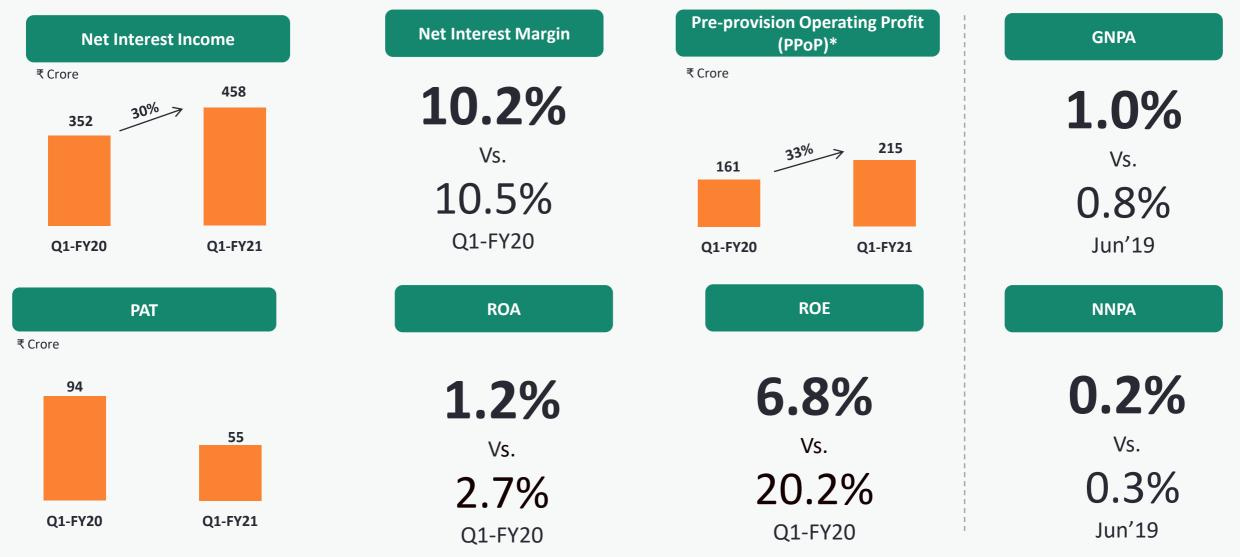
AN SMALL FINANCE BANK Build a Better Life 2 Includes 52 Automated Cash recyclers 3 Includes 50 Asset Centres

5 Gross advances includes Securitization & IBPC 6 Retail Deposit as a % of Total Deposit

UJJIVAN SMALL FINANCE BANK



Q1FY21 - Key Highlights





*Adjusted for ₹ 42 Cr of PSLC income in Q1FY20, PPOP grew 79% YOY



Concerted efforts towards business normalcy (1/2)

Safety of employees

- WFH continued at most places, employees provided with additional technology support, field operations with all necessary precautions; regular sanitization of premises and relevant advisory issued at regular interval by QRT*
- COVID Insurance for all employees; Doctor-on-call facility
- Information flow ensures quick knowledge on any likely COVID impacted employee to provide help and support

Business - Assets

- Focussed approach on collections (refer subsequent slides for details)
- Disbursement started with Unlock 1.0; June-20 disbursement at ₹ 370 Cr- 1/3rd of average pre-Covid levels
- Disbursements to pick-up in Q2 with country gradually returning to normalcy
- Re-modelling processes to suit post-COVID business arena Limited human contact in loan processing
 - Repeat MicroBanking loans via. Phone, mobile app, ATM; MSE pre-qualified loan program based on track record
 - Remodeling Housing/ MSE processes; Prioritizing video KYC program
- 'Loan against Rent Receivables' being launched to target Ujjivan premise owner
- API platform is ready Partnering with Fintech & Startups operating in payments, collections, lead generation, lending, etc. to expand reach inorganically
- Redefining internal workflow, identifying areas and piloting projects for automation and productivity improvement





Concerted efforts towards business normalcy (2/2)

Business - Liabilities

- Deposits grew 39% Y-o-Y to ₹ 11,057 Cr
- Digital SA/ TD showing healthy traction acquired over 17,000 customers in Q1FY21
- Maintaining surplus liquidity as on end of Q1-FY21 ₹ 1,860 Cr contributing to 10% of Balance Sheet
- Low cost funding from NHB, SIDBI in Q1
- Reduced cost of funds to 7.7%, down by 21 bps Q-o-Q
- In process to introduce simpler & user-friendly mobile app, with specific focus to our MicroBanking customers

Treasury

- Active trading commenced in Q1
- ₹ 10.4 cr of MTM gains realized in shift of portfolio from HTM to AFS
- ₹ 64 lakh of Trading income realized in HFT book
- SLR Book Management Yield (6.2%) on our SLR book is protected by reinvesting in to better yielding SDLs





Moratorium & Collection efficiency

Moratorium

- Moratorium 1 came in towards end March 20 with National lockdown; extended to almost all customers on opt-out basis
- During April-May lockdown got continuously extended affecting field operations
- Moratorium 2 coincided with Unlock 1.0 leading to pick-up in field operations
- Engaged in customer communication on explaining how moratorium functions; extended to largely all customers on opt-in basis

Collection efficiency

- Collection efficiency is defined as collections for the period against dues for the period. It does not include: (a) prior period EMIs, (b) part-payment, (c) pre-closure, and (d) any other repayment
- Details of monthly collection against dues are given in subsequent slides





Moratorium Update

	Moratorium 1]	[Morato	rium 2]
₹ crore	Mar'20				May'20			Jun'20		
Verticals	Loan Book	Loan Book under Moratorium	% Loan Book under Moratorium	Loan Book	Loan Book under Moratorium	% Loan Book under Moratorium	Loan Book	Loan Book under Moratorium	% Loan Book under Moratorium	Total Provisions
MicroBanking	10,933	828	7.6%	10,874	9,331	85.8%	11,150	5,581	50.0%	300
MSE	980	74	7.6%	988	730	73.9%	1,001	455	45.5%	43
Affordable Housing	1,524	76	5.0%	1,533	1,027	67.0%	1,549	708	45.7%	22
Personal Loan	79	5	6.4%	78	47	60.8%	77	49	64.5%	2
Vehicle Loans	13	0	0.4%	13	10	79.1%	14	5	34.7%	0
FIG Lending	549	0	0.0%	553	115	20.8%	523	7	1.4%	3
Others	74	1	0.8%	66	1	0.9%	52	0	0.8%	0
Total	14,153	984	7.0%	14,106	11,261	79.8%	14,366	6,805	47.4%	370





16% collection efficiency in May despite moratorium

₹ Crore	Mar'20				Apr'20			May'20				
Verticals	Due	Collection	Collection %	Additional Collection	Due	Collection	Collection %	Additional Collection	Due	Collection	Collection %	Additional Collection
MicroBanking	970.0	897.2	93%	-	990.0	22.4	2%	-	988.1	141.3	14%	-
MSE	25.5	20.8	82%	6.3	25.4	4.8	19%	-	25.2	4.4	17%	-
Affordable Housing	23.4	22.1	94%	-	22.8	7.4	32%	-	23.4	7.7	33%	-
Personal Loan	3.4	3.1	91%	-	3.2	1.4	44%	-	3.4	1.3	38%	-
Vehicle Loans	0.6	0.6	95%	-	0.6	0.2	33%	-	0.6	0.1	23%	-
FIG Lending	40.3	40.3	100%	-	27.6	21.3	77%	-	28.5	19.1	67%	-
Total	1,060.0	980.4	93%	6.3	1,070.0	57.5	5%	-	1,069.0	173.9	16%	-



Additional collection refers to prior month EMIs / pre-closure



Collection Efficiency picking up well under Moratorium 2

₹ Crore	Jun'20				Jul'20 (till 30 th July)				
Verticals	Due	Collection	Collection %	Additional Collection	Due	Collection	Collection %	Additional Collection	
MicroBanking	1,048.9	551.4	53%	55.0	1,009.4	589.0	58%	51.0	
MSE	25.2	11.5	46%	3.6	26.0	12.3	47%	4.4	
Affordable Housing	22.8	11.9	52%	-	22.8	15.6	68%	0.8	
Personal Loan	3.4	2.1	62%	-	3.4	2.1	60%	-	
Vehicle Loans	0.7	0.5	67%	-	0.7	0.5	78%	-	
FIG Lending	47.7	41.2	86%	-	19.0	18.4	97%	-	
Total	1,148.6	618.5	54%	58.6	1,081.3	637.9	59%	56.2	

Collection efficiency for Jun'20/ Jul'20 stands at 59%/64% if we include additional collections

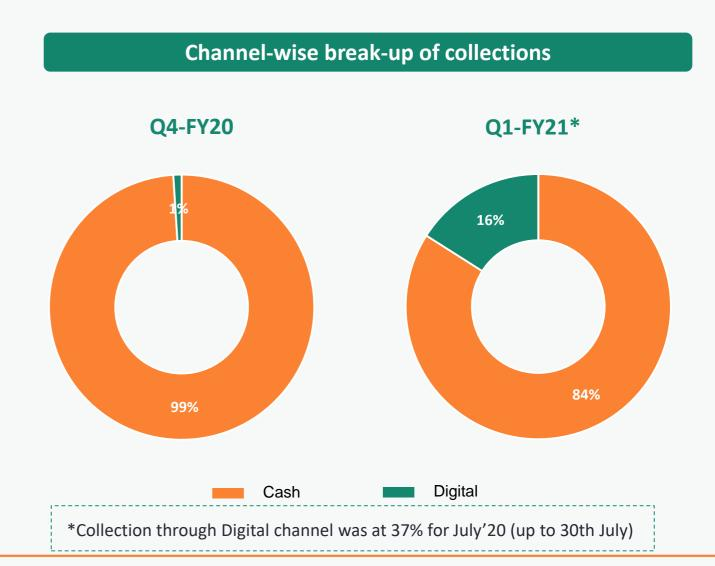


Additional collection refers to prior month EMIs / pre-closure



Digital collection channels showing healthy trend

- Rolled-out Moratorium 2.0 on an "Opt-in" basis
- Continued touch with regular and non-paying customers
- Focus plan for moratorium availed customers
- Flexible & multiple modes of collections apart from traditional centre meetings/ door-to-door collections
- Tie-up with Airtel Payments Bank, Business Correspondents to increase reach; already showing healthy trend
- Renewed thrust on enabling EMI repayments through online payment platforms like ECS, e-wallets, UPI/ QR etc. and drive higher usage
- Strengthened Collection team







Collection by region

Significantly better collection from rural areas

a	Month (MB & RB)	April 20	May 20	June 20	July 20 (up to 30 th July)
k Rural	Metro	2%	13%	48%	54%
ing & king	Urban	2%	15%	55%	61%
Bank Ban	Semi-Urban	1%	14%	53%	57%
MicroBanl Bar	Rural	5%	15%	57%	64%
2	Total	2%	14%	53%	58%

_	Area	April 20	May 20	June 20	July 20 (up to 30 th July)
Level	Metro	5%	15%	47%	54%
-Bank	Urban	3%	15%	54%	61%
	Semi-Urban	2%	14%	53%	57%
Overall	Rural	6%	15%	60%	64%
	Total	5%	16%	54%	59%



add to collection complexities

Ground situation like local lock-downs/ natural calamities add to collection complexities

	Tamil Nadu	Maharashtra	West Bengal	Assam	Gujarat	Delhi
Total MB Portfolio (₹ cr)	1,855	885	1,678	405	707	193
Collection Efficiency % - Jun/Jul*	50%/56%	27%/27%	41%/52%	39%/37%	62%/72%	49%/69%
Customers affected due to Amphan/ flood^	-	-	80,617 (12%)	11,682 (6%)	-	-
Loan under Moratorium as of June end	52%	74%	60%	64%	39%	52%
		an disbursements to a disbursements to a				
Measures	 Enhance the 	digital payment infras ires in the form of ess	structure to scale q	•		ers impacted

by calamities is provided with repayment holiday as per guidelines

■ ₹6 Cr provision for Amphan; Covid provision covers 5.4% of June moratorium book in these 6 states





Very Strong Fundamentals

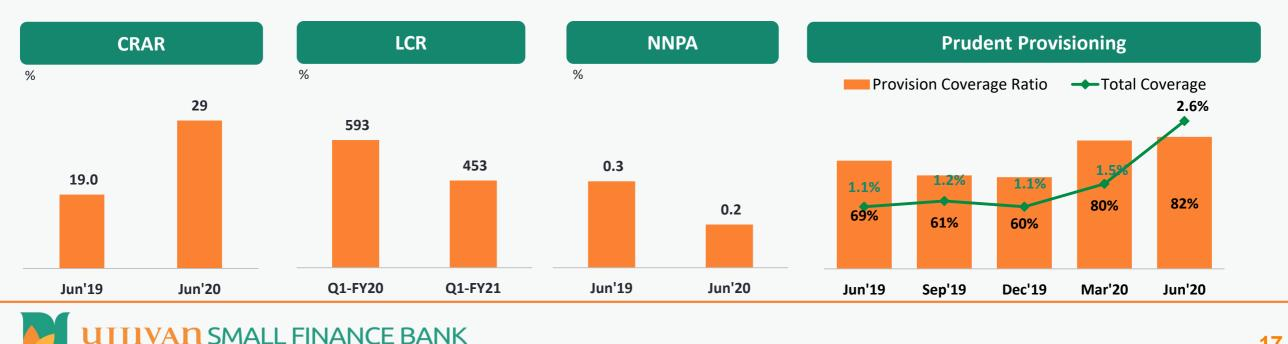
Balance Sheet – Well-capitalized and high liquidity

- Capital Adequacy Ratio at 29% with Tier-I being 28%
- LCR at 453% for Jun'20
- Surplus liquidity is ₹ 1,860 Cr contributing to 10% of Balance Sheet to support revival of business in this challenging time
- Deposits cover 77% of gross advances; Retail deposits at 45% of total deposit
- CRISIL reaffirmed A1+ (Certificate of Deposits) rating and long term rating at CARE A+ (Jun'20)

Build a Better Life

Focus on portfolio quality

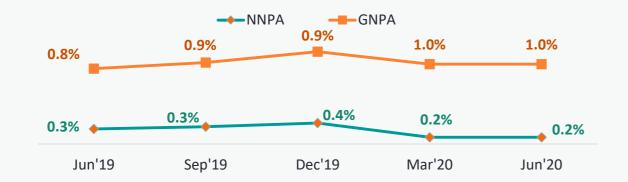
- NNPA at 0.2%; PAR at 1.8%
- COVID-19 provision for the guarter is ₹ 129 Cr totaling to ₹ 199 Cr; 1.4% of gross advances
- Total coverage of Gross Advances at 2.6%
- PCR at 82% among highest in industry
- Strong customer connect with prudent credit policies





Portfolio Quality – GNPA, NNPA and PAR

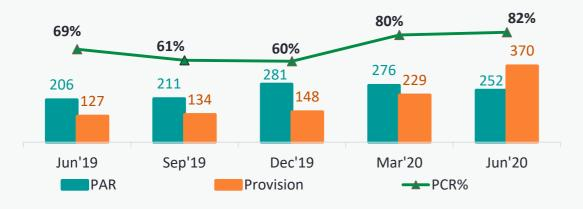
GNPA and NNPA



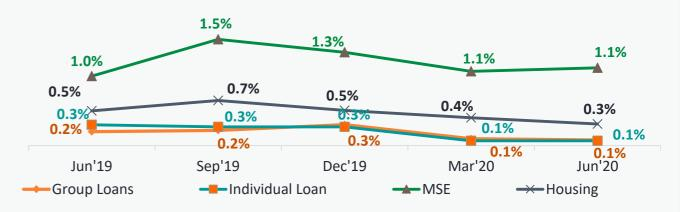
Portfolio At Risk (PAR>0 %)



PAR, Provision (₹ in Crore) & Provision Coverage Ratio



NNPA (%) – Segment wise



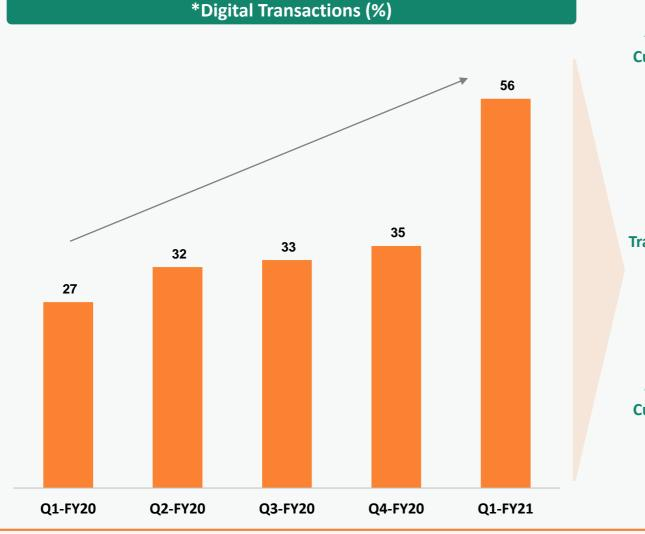


Business Overview



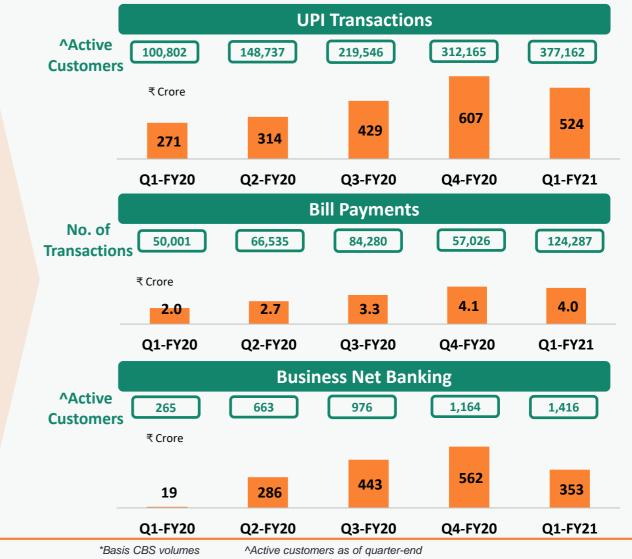


Increasing digital footprints (1/2)



AN SMALL FINANCE BANK

Build a Better Life



20

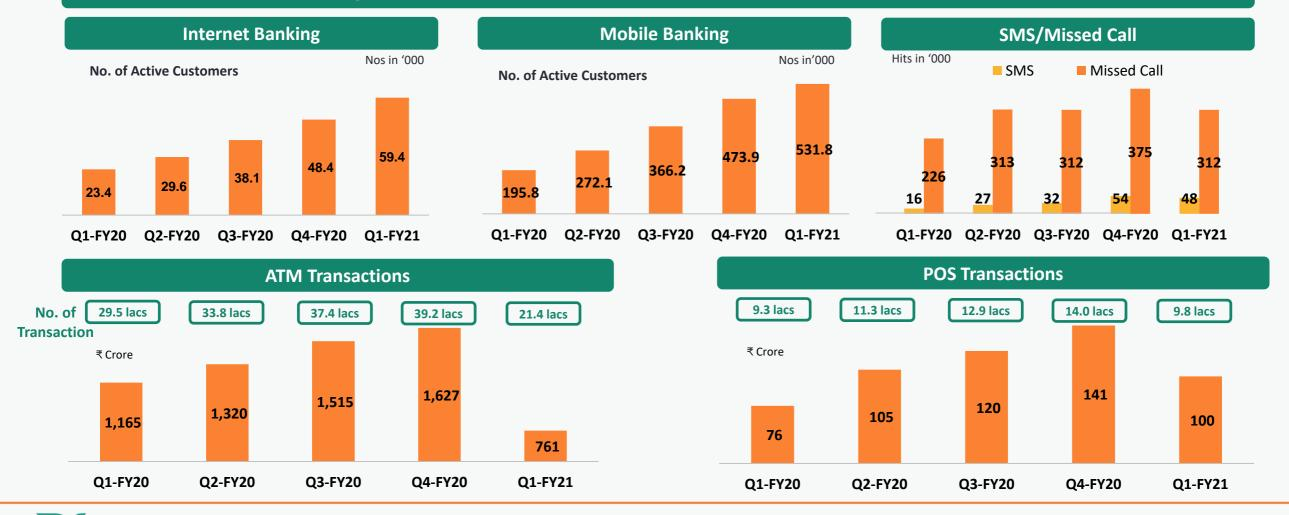


Increasing digital footprints (2/2)

AN SMALL FINANCE BANK

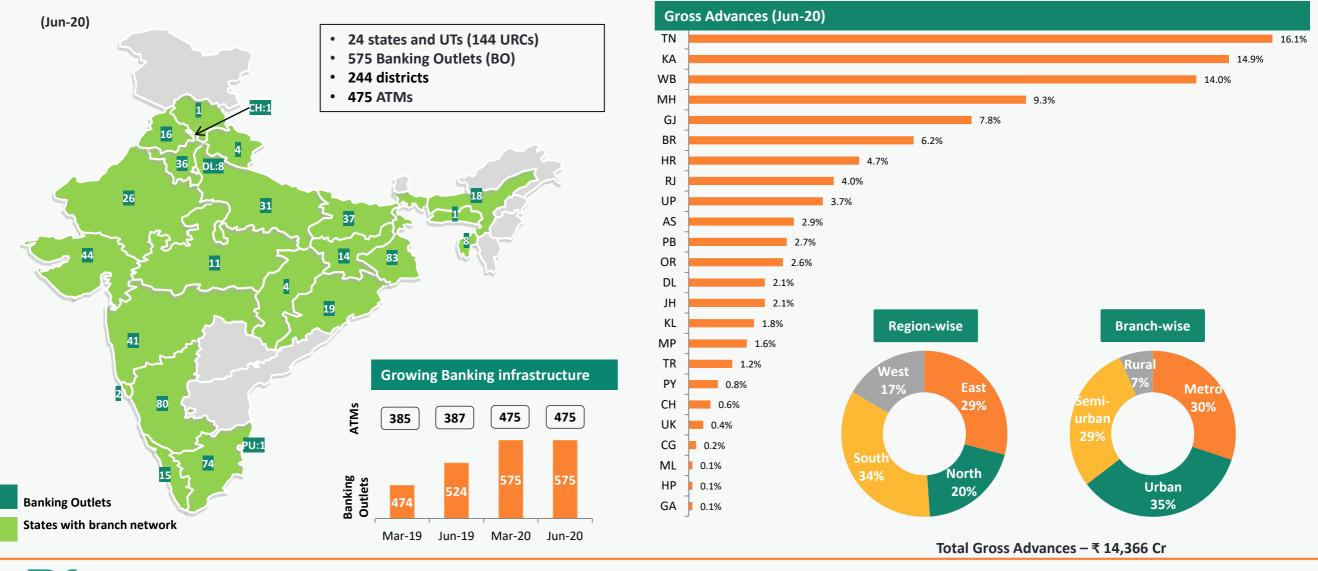
Build a Better Life

*Digital Transactions more than doubled to 56% in Q1-FY21 from 27% in Q1-FY20





Well Diversified Pan India Presence

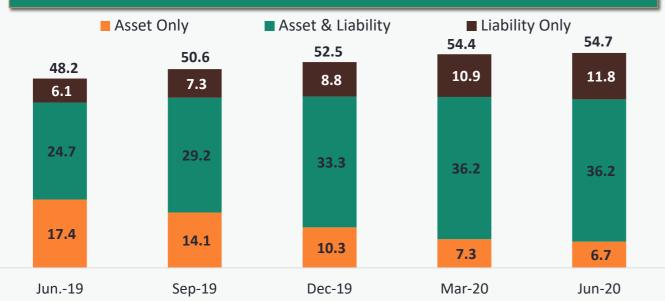


UJJIVAN SMALL FINANCE BANK Build a Better Life



Expanding liability customer base

*Customer Base Growth

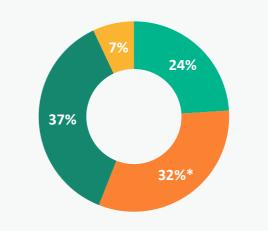


Customers (in Lakhs)	Jun'19	Sep'19	Dec'19	Mar'20	Jun'20
Asset only Customers	17.4	14.1	10.3	7.3	6.7
Liability Customers	30.7	36.5	42.2	47.1	48.0
Liability only Customers	6.1	7.3	8.8	10.9	11.8
Total Customers	48.2	50.6	52.5	54.4	54.7

AN SMALL FINANCE BANK

Build a Better Life

Customer Base – Basis of Branch Classification



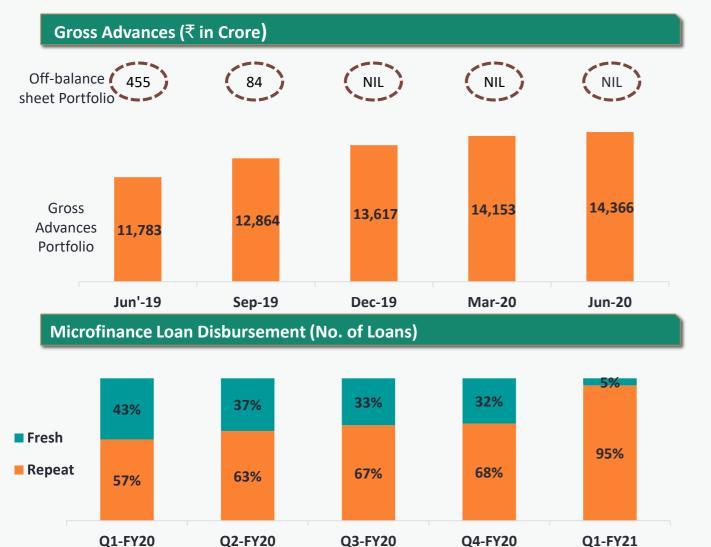
Metropolitan
 Semi-Urban
 Urban
 Rural
 *Semi-Urban branches largely cater to rural customers

- Liability customers up by 56% vs Jun-19
 Digital SA/ TD showing healthy traction acquired over
 - 17,000 customers in Q1FY21

*Note - Customer count has been restated for all periods: includes all customers



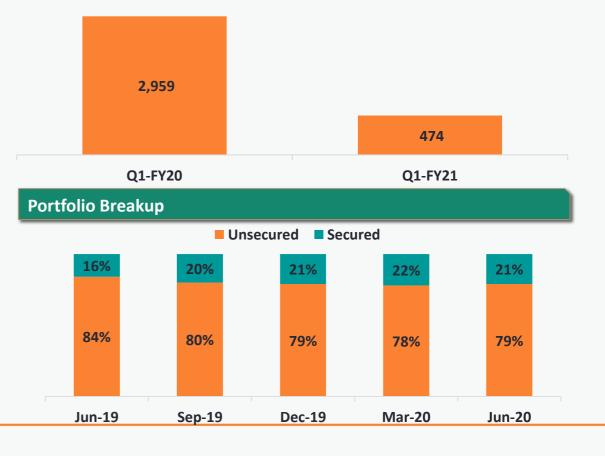
Gross Advances and Disbursement Trend



AN SMALL FINANCE BANK

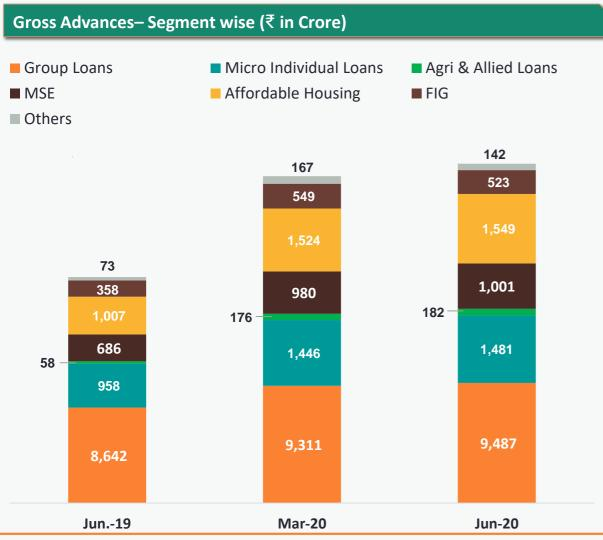
Build a Better Life

Total Disbursements (₹ in Crore)





Gross Advances Snapshot



AN SMALL FINANCE BANK

Build a Better Life

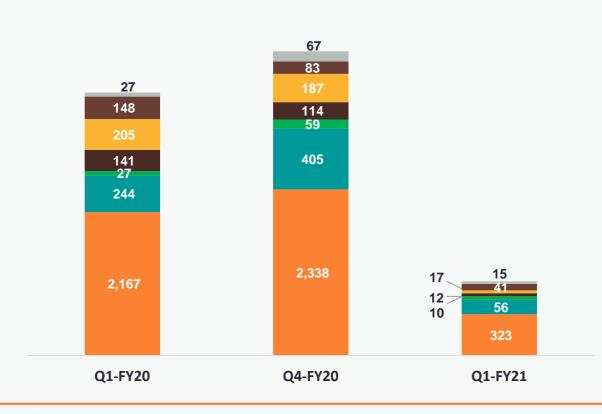
Product	% Gross Advances	Growth Y-o-Y	Growth Q-o-Q	
Group Loans	66.0%	9.8%	1.9%	
Micro Individual Loans	10.3%	54.7%	2.4%	
Agri & Allied loans	1.3%	215.6%	3.6%	
MicroBanking	77.6%	15.5%	2.0%	
MSE	7.0%	46.0%	2.1%	
Affordable Housing	10.8%	53.8%	1.7%	
FIG Lending	3.6%	45.9%	(4.7%)	
Others	1.0%	94.0%	(15.6%)	
Total	100.0%	21.9%	1.5%	



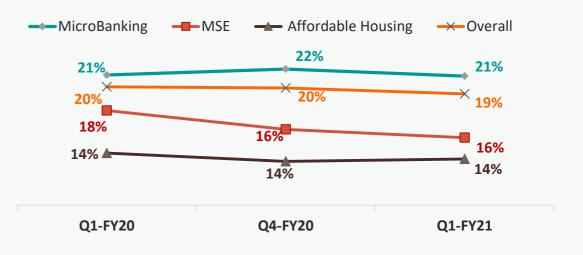
Disbursement & Average Ticket Size

Product wise Disbursement (₹ in Crore)

Group Loans	Micro Individual Loans	Agri & Allied Loans
■ MSE	Affordable Housing	FIG
Others		



Yield (%) – Segment wise

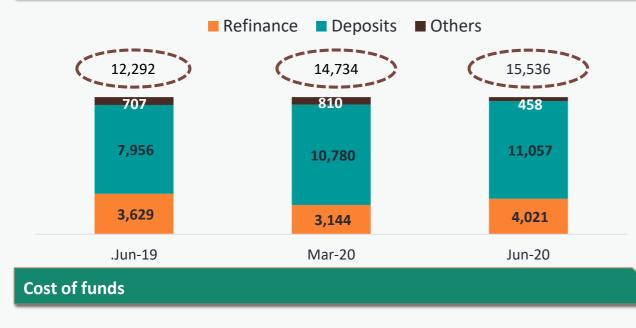


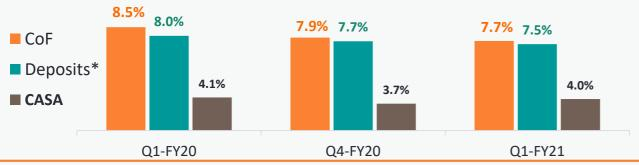
Average Ticket Size (₹)			
Product	Q1-FY20	Q4-FY20	Q1-FY21
Group Loans	32,146	35,440	39,068
Micro Individual Loan	87,778	98,162	102,100
MSE	12.6 lakhs	13.9 lakhs	15.1 lakhs
Affordable Housing	9.8 lakhs	9.7 lakhs	9.5 lakhs



Liability profile: Retail franchise picking up

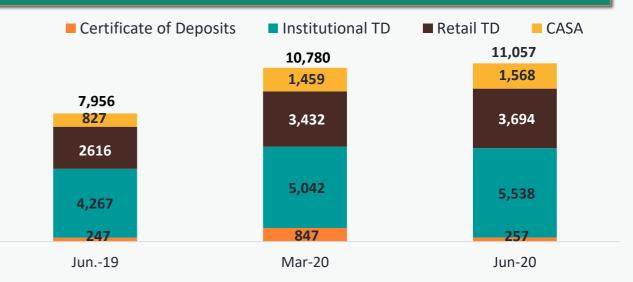
Total liabilities profile (₹ in Crore)







Deposits break-up (₹ in Crore)



CASA – Current A/c is ₹ 267 Cr; Savings A/c balance is ₹ 1,301 Cr

- CASA deposits up 90% Y-o-Y; CASA Ratio at 14%
- Credit-Total Deposit: 130%
- Retail % share has increased to 45% from 43% in Jun'19
- Retail deposits continues to rise reaping benefits from existing banking outlets and also with introduction of digital products

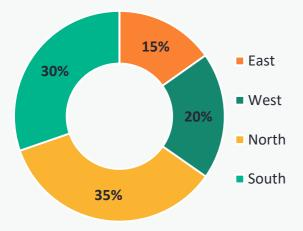


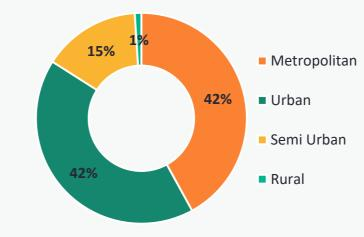
Well-diversified Deposit Mix

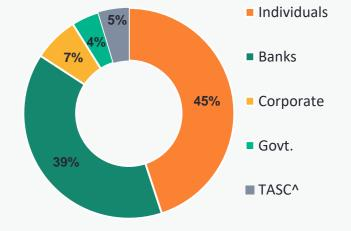
Region-wise deposit mix

Branch classification wise deposit mix

Segment wise deposit mix







Total Deposits (excluding CDs) as on 30 Jun'20: ₹ 10,800 Cr





Adequately Capitalized

(₹ in Crore)

	Jun'19	Sep'19	*Dec'19	Mar'20	Jun'20
Credit Risk Weighted Assets	9,434	10,026	10,442	10,775	11,032
Tier I Capital	1,733	1,821	2,873	3,018	3,072
Tier II Capital	59	68	84	87	93
Total Capital	1,793	1,889	2,958	3,105	3,164
CRAR	19.0%	18.8%	28.3%	28.8%	28.7%
Tier I CRAR	18.4%	18.1%	27.5%	28.0%	27.8%
Tier II CRAR	0.6%	0.7%	0.8%	0.8%	0.8%

*Complying with the RBI's norm under SFB license, the Bank got listed; raised fresh capital of ₹ 1,053 crores including Employee Stock Purchase Scheme





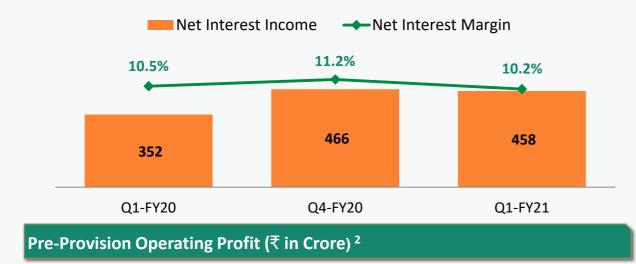
Financial Overview





Financial Overview

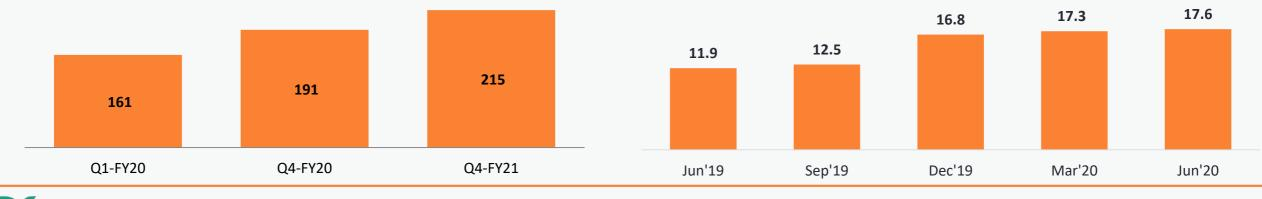
NII (₹ in Crore) & NIM



VAN SMALL FINANCE BANK

Cost to Income Ratio¹ & Operating Expenses/ Average Assets (%)





1.Adjusted for one time reversal of rent equalization reserve, cost to income ratio in Q1FY21 was 59.6% 2.Includes PSLC income of ₹ 42 cr Q1FY20 & (2) cr in Q4FY20

Build a Better Life



Income Statement

Particulars (₹ in Crore)	Q1-FY21	Q1-FY20	YoY Growth	Q4-FY20	QoQ Growth
Interest Earned	746	605	23%	737	1%
Other Income	29	100	(71%)	72	(60%)
Total Income	775	705	10%	810	(4%)
Interest Expended	288	253	14%	271	6%
Operating Expenses	272	291	(7%)	348	(22%)
Provisions and Contingencies	160	67	139%	117	37%
-Provisions for tax	20	48	(58%)	20	0%
 Provisions (Other than tax) & Contingencies 	140	19	639%	97	45%
Total Expenditure	720	611	18%	736	(2%)
Net profit for the period	55	94	(42%)	73	(25%)





Total Income - Breakup

Particulars (₹ in Crore)	Q1-FY21	Q4-FY20	Q1-FY20
Interest on loan	698	698	567
Int. on investments	49	39	36
Securitization Inc.	-	-	3
Total Interest Earned	746	738	605
Processing Fees	5	42	37
PSLC Income	-	(2)	42
Trading Income	11	0	3
Bad Debts Recovery	1	8	8
Insurance Income	2	6	4
Misc. Income	10	18	8
Total Other Income	29	72	100
Total Income	775	810	706





Balance Sheet

Particulars (₹ in Crore)	Jun-20	Mar-20	Jun-19
CAPITAL AND LIABILITIES			
Capital	1,928	1,928	1,640
Employees Stock Options Outstanding	30	21	-
Reserves and Surplus	1,293	1,238	274
Deposits	11,057	10,780	7,957
Borrowings	4,479	3,953	3,946
Other Liabilities and Provisions	621	491	478
TOTAL	19,408	18,411	14,293
ASSETS			
Cash and Balances with Reserve Bank of India	1,532	1,225	300
Balance with Banks and Money at Call and Short Notice	317	118	422
Investments	2,689	2,396	1,660
Advances	14,251	14,044	11,327
Fixed Assets	307	300	295
Other Assets	312	328	289
TOTAL	19,408	18,411	14,293



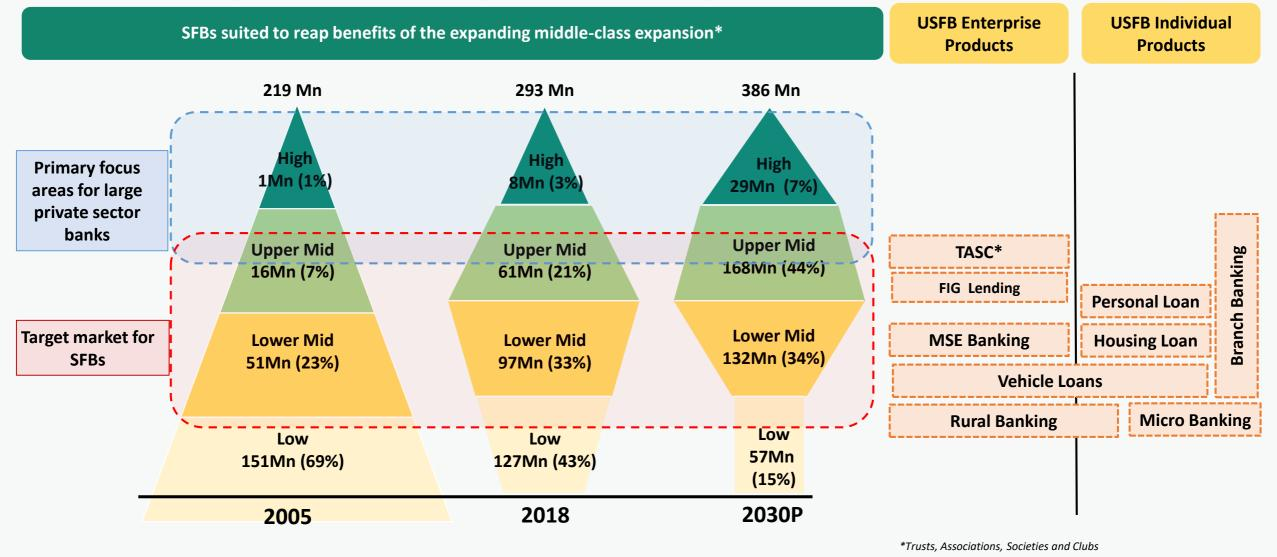


Ujjivan – Building a Mass Market Bank





Well placed to gain from evolving country demographics



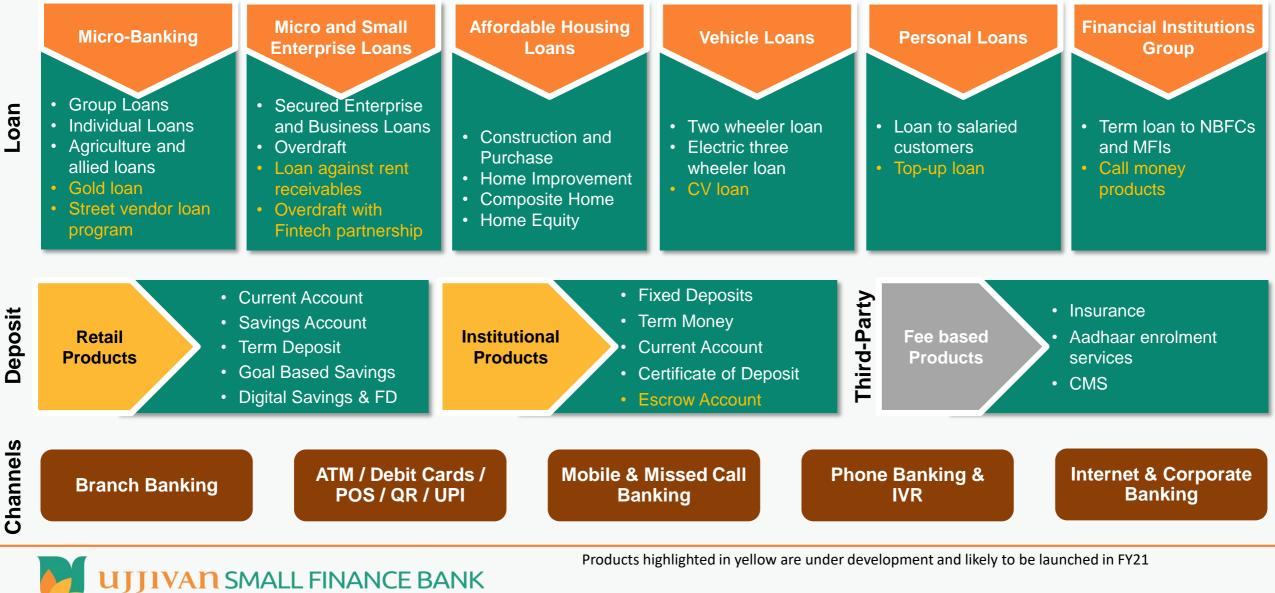


*Source: PRICE Projections based on ICE 360° Surveys (2014, 2016, 2018); Note: Low income: <\$4,000, Lower-mid: \$4,000-8,500, Upper-mid: \$8,500-40,000, High income: >\$40,000 basis income per household in real terms; Projections with annual GDP growth assumed at 7.5%;



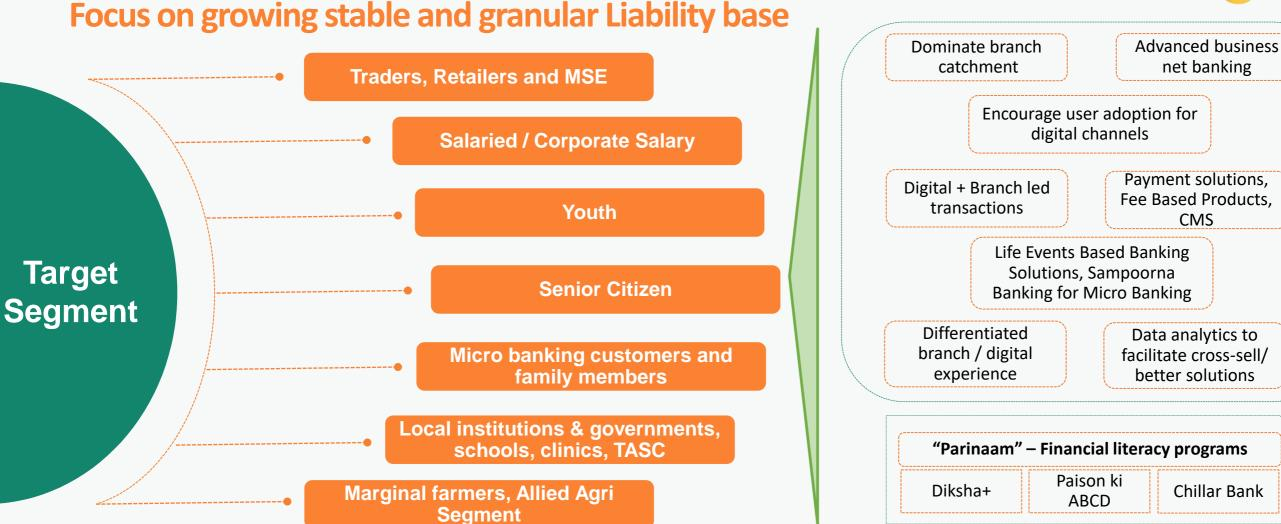
Comprehensive suite of Banking Products & Services

Build a Better Life



37





Ramped up retail deposits: ₹ 4,929 crores (45% of total deposits) vs ₹ 3,429 crores (43% of total deposits) Y-o-Y





Other Income – diversifying revenue streams

Third Party Products

₹ 2 crore in Q1-FY21

<u>Current line of products – to be ramped-up over</u> <u>medium-term</u>

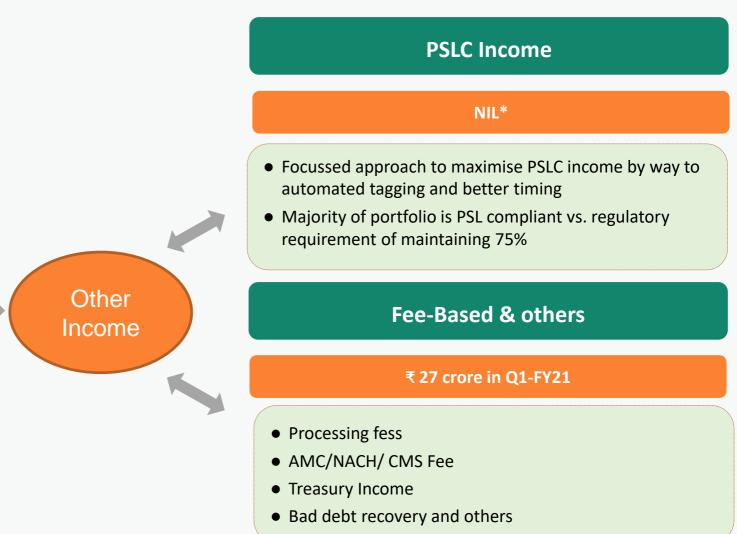
- Insurance: Life, General, Health insurance
 - Relevant benefits for target segment
 - Simple and easy process
 - $\circ~$ Sold through branches and field staff

Products under evaluation

- Mutual Funds
- National Pension Scheme

Process improvement

- Automation & IT integration
- Tick-based products

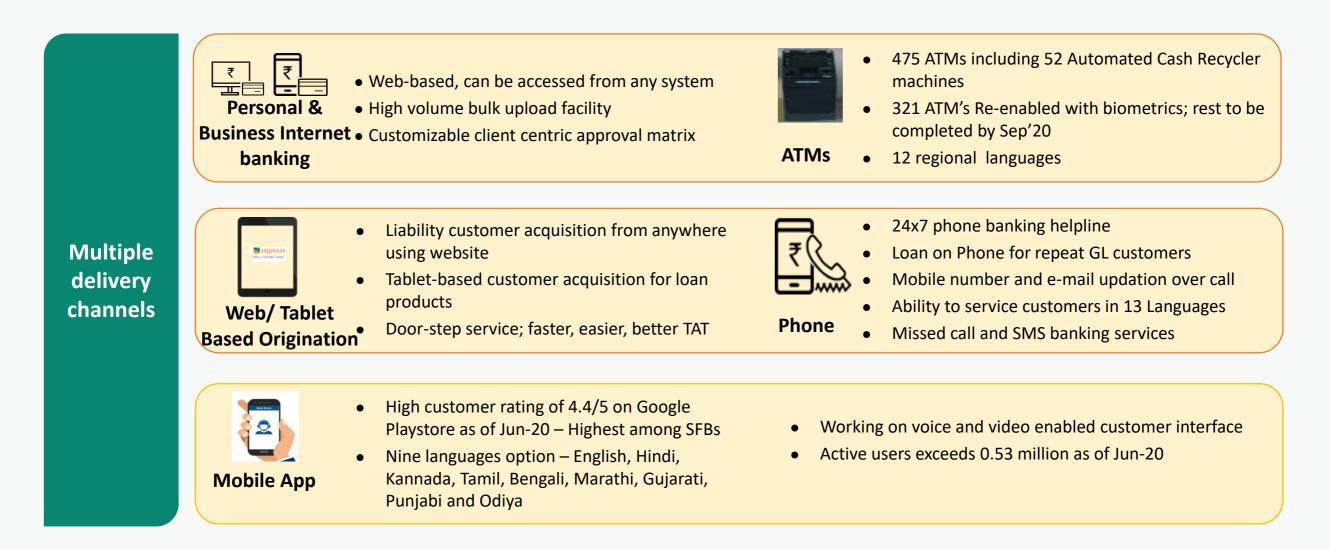




* Following a cautious approach, we did not monetize our PSLC book this quarter. However, the same would be monetized in subsequent quarters



Serving customers through multiple delivery channels







Strong Independent Board

Name	Education	Experience	Name	Education	Prior Experience
Biswamohan Mahapatra Part-time Chairman and Independent Director	MA from JNU, M.Sc in management from Arthur D. Little Management Education Institute and MBA from Delhi University	Previously served as an executive director of the Reserve Bank of India	Vandana Viswanathan Independent Director	B.Sc from Bangalore University and MA in personnel management and industrial relations from the TISS	Co-founder and partner at Cocoon Consulting
Nitin Chugh MD and CEO	Bachelor's degree in technology (electrical engineering) from Kurukshetra University and a professional diploma in	Prior associations with banks incl. Standard Chartered Bank, HDFC Bank and worked with	Prabal Kumar Sen Independent Director	Master's degree in arts (economics) from Calcutta University	Served as Professor at XLRI, Institute of Rural Management as a Bank of Baroda chair professor and University of Burdwan
	marketing management from All India Management Association	Modi Xerox Limited. HCL and Hewlett Packard Limited	Nandlal Laxminarayan Sarda Independent Director	M.Tech and PhD from IIT, Bombay	Previously served on the boards of the Union Bank of India, Clearing Corporation of India and Andhra Bank
Jayanta Kumar Basu Non-Executive Director	BA(economics) from DU and a PGDM from the IIM, Ahmedabad	Serves as a partner at CX Advisors and previously worked as SVP at CitiBank	Mahadev Lakshminarayanan Independent Director	B.Sc from Kerala University and CA from ICAI	Serves on the board of Aspinwall and Company and ex-partner at Deloitte Haskins & Sells LLP and
Mona Kachhwaha	PGDM in business management from XLRI Jamshedpur and has	Previously worked with	independent Director	CATIONICA	Fraser & Ross
Non-Executive Director	completed a PE programme from Oxford University	with Citibank and Caspian Impact Investment Adviser	Umang Bedi	Bachelor's degree in engineering from University of	Co-Founder of Dailyhunt, India's largest local language content & news discovery platform.Previously the Managing Director - India and
Chitra Kartik Alai Non-Executive Nominee Director	B.Com from Osmania University and MBA from Symbiosis Institute	Serves as General Manager at the Chennai regional office of SIDBI	Additional Director (Independent)	6	the Managing Director - India and South Asia with Facebook India Online Services Private Limited, ADOBE Systems India Private Limited and Intuit Inc.





Experienced Management Team



Nitin Chugh – MD and CEO

Supported by a highly experienced team of qualified & experienced

professionals

- Mr. Chugh took charge as MD & CEO from December 01, 2019. He joined Ujjivan SFB as President with effect from August 17, 2019
- Rich experience across traditional and digital banking with multiple associations including, HDFC Bank, Standard Chartered Bank; varied customer relations roles with HCL Hewlett Packard and Modi Xerox
- Holds a Bachelor's degree in Technology from Kurukshetra University and a professional Diploma in Marketing Management from All India Management Association

Name & Designation	Prior association	Education
Sanjay Kao Head - Human Resources	Citibank, ABN AMRO Bank, Dunia Finance and Lipton India Ltd	B.Tech, BHUPGDM, IIM Calcutta
Carol Furtado Head – Operations & Service Quality	ANZ Grindlays Bank, Bank Muscat and Centurion Bank	B.Sc, Bangalore UniversityPGDM, Mount Carmel Institute
Upma Goel Chief Financial Officer	L&T Finance Holdings, Ujjivan Financial Services and Escorts Securities	Chartered Accountant, ICAI
Alok Chawla Head – Audit	Mizuho Bank,ING Vysya Bank and Tata Motors Finance	B.Com, DUCA, ICAI and a Certified internal auditor
Kalyanraman M Chief Credit Officer	Equitas SFB, Citibank, SRF Ltd, Cholamandalam DBS Finance, TVS Credit Services, IL&FS	 B.E. (Hons) Electrical & Electronics, REC Tiruchi MBA (Finance), IIM Calcutta
Jolly Zachariah Head – Channels	Ex COO (west) of Ujjivan Financial Services Limited; Citigroup	B.Com, Bombay University
Arunava Banerjee Chief Risk Officer	State Bank of India, Standard Chartered Bank and Bahraini Saudi Bank	MA Economics, Calcutta UniversityAssociate of the Indian Institute of Bankers
Rajat Singh Business Head - Micro & Rural Banking	Ujjivan Financial Services	 B. Tech (Agriculture and Food Engineering), IIT Kharagpur
Rajeev Pawar Head – Treasury	Growmore Research; Kotak Mahindra Capital; Daewoo Securities India Ltd. ; American Express Bank, Standard Chartered Bank	 Masters Business Management, JBIMS Diploma in Business Management, Xavier's Institute of Management Mumbai
Dheemant Thacker Head - Digital Banking	HDFC Bank, Bandhan Bank, Aditya Birla Capital	 M.B.A (Marketing), NMMIS B.E (Mechanical), Mumbai University
Shrinivas Murty Head - Liabilities	HDFC Bank, Bandhan Bank, ICICI Bank Ltd	 PGDBM, MDI Gurugram Associate of Indian Institute of Banking & Finance MSc, Pt Ravishankar Shukla University
Venkat Krishnan V Chief Technology Officer	Utkarsh SFB, Al Ahli Bank of Kuwait, Edelweiss Tokio Life, Yes Bank, Dhanlaxmi Bank, HSBC	 MCA, Government College of Engineering BSc (Physics, Electronics), SIES College





Key Growth Strategies



COMPREHENSIVE & RELEVANT PRODUCTS

- Entire gamut of asset and liability products to attract new customers and deepen existing customer relationships
- Expand range of third party products and services
- Increase penetration of asset products under Retail, MSE and affordable housing segments



03

FOCUS ON DIGITAL BANKING AND ANALYTICS

- User-friendly digital interface to extend bank's reach and offer a strong banking platform and focus on user adoption with programs like DlgiBuddy
- Invest in API platform, innovations, fintech partnerships to widen product offerings/ banking solutions
- Invest strategically to integrate technology into operations to empower customers, reduce costs and increase efficiencies
- Adopt robotic processes to automate operational processes
- Data analytics to be used to offer customized solutions
- Establish USFB as a modern technology enabled bank

BUILD A STABLE & GRANULAR DEPOSIT BASE

- Improve share of CASA, recurring and fixed deposits by building a sticky deposit base and attracting new customers; focus on retail deposit base to reduce cost of funds
- Selectively open branches in urban areas with large customer base
- Target mass customer acquisition through focused programs



05

EXPAND & OPTIMIZE DISTRIBUTION NETWORK

- Use right combination of physical and digital channels and partnerships to expand reach
- Expand banking outlets and infrastructure
- Strengthen alternate delivery channels and encourage customers to move towards a cashless environment

CONTINUE FOCUS ON IMPROVING FINANCIAL AND DIGITAL INCLUSION

- Focus on the un-served and underserved segments and educate customers to develop improved financial behaviour
- Maintain transparency, responsibly price loan offerings, effectively redress grievances and ensure disclosures in vernacular languages
- Continue to partner with Parinaam Foundation to enhance financial literacy and develop Kisan Pragati Clubs
- Promote use of bank accounts, UPI and digital payment gateways



DIVERSIFY REVENUE STREAMS

- Leverage banking infrastructure to diversify product portfolio and increase fee and commission-based business
- Increase focus on treasury income, bancassurance, fee and processing charges
- Introduce new products and services and focus on cross-selling to existing customers





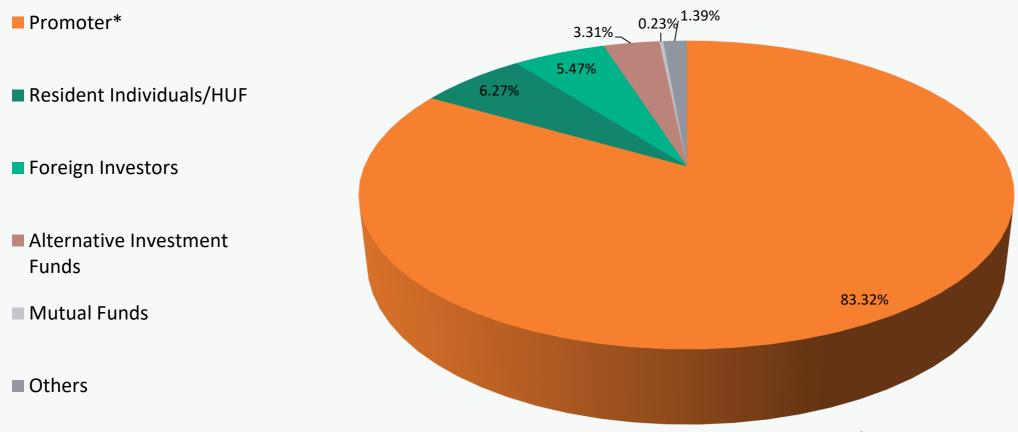
Annexure





Shareholding Pattern





*Promoter is Ujjivan Financial Services Ltd which is a Core Investment Company and listed on NSE/ BSE





Ujjivan: Inclusive Growth Philosophy

Financial literacy

 Partnered with Parinaam Foundation for financial literacy programs like "Diksha", "Chillar Bank", "Paison ki ABCD"

Environment Protection

- Promoting the protection of environment through the "Project Swach Neighbourhood"
- Making 100 meters around our offices & branches the cleanest area in the city, town & village we operate
- Promoting sanitization/ public health, environment protection and a concept of clean neighbourhood

Community Development

 Partnered with Parinaam Foundation under "Chhote Kadam" promoting quality of life for marginalized communities, the project includes fixing school buildings, renovation or construction of public toilets, strengthening primary health centres, solar lighting and making available safe drinking water among others

Relief Programs

• Quickly responding and undertaking relief activities during natural calamities like floods, cyclones through vast branch network in various parts of the country

Following the "Double Bottom Line" approach of business Aims to establish an equilibrium of financial and social benefits before arriving at business decisions

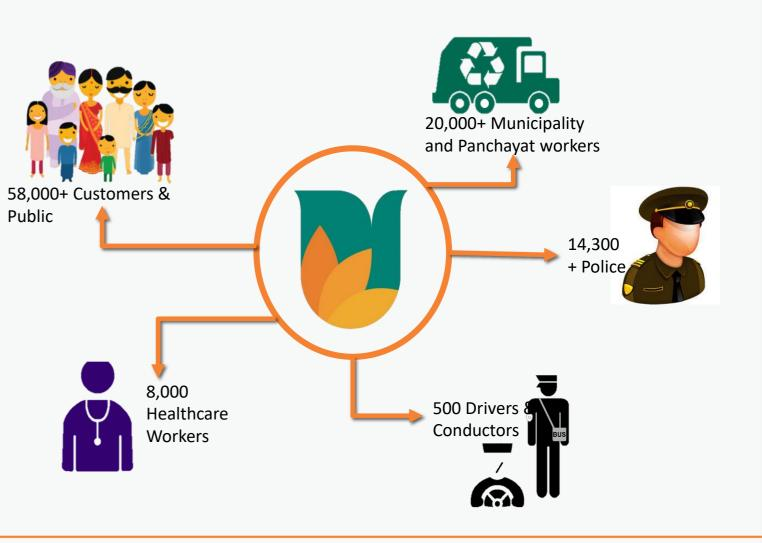




Focused relief work

- Amphan Relief
 - Restoration support to regions affected due to Amphan flood is provided to 3600 families in West Bengal
- Covid19 relief work
 - Supported Public and Frontline Warriors battling Covid-19 crisis, we supported Doctors, Hospital Staff, Police Officials, Sanitary Workers, Municipality and Panchayat employees
 - Water Purifying Unit provided to St. John's Hospital, providing safe drinking water to patients and families
- Covid Education Model
 - Educating customers and Public about the virus and providing practical ways to exert caution along with availing Govt. benefits.
 - The training of customers began from the month of July. and is expected to impact 1 lakh people by end of Nov'20.
- GiveIndia 5,000 PPE kits were provided to Mumbai Hospitals in the initial days of COVID outbreak in India







Thank You!

